EMERGENCY CONTACT

In an emergency within the park call: 0499 499 315

RIDER RESPONSIBILITY

RIDER RESPONSIBILITY CODE (MUST READ!)

All users of the Maydena Bike Park are bound by the park's rider responsibility code. Any park user not complying with the code will have their pass revoked, and may face long term bans from the park.

- 1. Stay in control- you are responsible for avoiding objects and people.
- 2. Know your limits- Ride within your ability. Start small and work your way
- 3. Protect yourself- Use appropriate bike, helmet, and protective equipment
- 4. Do not ride under the influence of drugs or alcohol.
- 5. Respect and maintain your equipment- ensure your bike is in good, functional condition.
- 6. Inspect trails and features- conditions change regularly.
- 7. Obey signs and warnings- stay on marked trails only. Keep off closed trails. Ride only in the designated direction of the trail.
- 8. Be visible- do not stop in unsafe areas, and look out for others when entering a trail.
- 9. Co-operate- notify park management of incidents and/or accidents.
- 10. Do not brings weeds and pathogens into our park- all bikes must be washed prior to entering the park.

SAFETY **EQUIPMENT**

All park users must wear an Australian Standards approved helmet.

Maydena Bike Park strongly suggests park users wear a full-face helmet, gloves, eye protection, knee and elbow protection, at a minimum.

TRAIL ETIQUETTE

- 1. Stop only in constructed pull out areas and junctions! We are a gravity-based trail network, stopping in undesignated areas risks injury to yourself and other riders.
- 2. Look before you begin your ride! Always look for other riders before pulling out to begin or recommence your ride.
- Respect slower riders! Do not tailgate or harass slower riders. Notify riders of your presence when approaching a suitable pull out area or junction. Do not pass riders without prior acknowledgement from the slower
- 4. Respect faster riders! If you have a faster rider behind you, please allow them to pass when there is a safe pull out bay or junction. Do not stop unless safe to do so.
- 5. Respect your fellow riders! We are all at different stages of our mountain bike journey. Respect your fellow

TRAIL DIFFICULTY

GREEN CIRCLE These trails have a wider tread, a generally uniform surface and more moderate gradients.

BLUE SQUARE These trails have changing surfaces, moderately difficult trail features, small drops and jumps, and feature steeper gradients.

BLACK DIAMOND These trails are suitable only for advanced riders, and feature steep

and larger drops and jumps. DOUBLE BLACK DIAMOND These trails are highly variable, featuring large jumps, drops, and very steep trail sections. These trails

gradients, challenging trail features

are only suitable for highly experienced riders. **PROLINE** These trails feature large gap jumps and drops, extremely steep terrain

trails are only suitable for

professional-level riders.

and highly variable surfaces. These

TRAIL STYLES

FLOW TRAIL These trails are machine-built and offer a wider trail tread, smoother surface, and generally feature larger bermed corners and flowing terrain.

TECHNICAL TRAIL These trails are technical in nature and offer a generally narrower, more irregular trail A surface. These trails may feature tight corners, rocks and other trail features.

BLEND TRAIL These trails represent a diverse mix of flow and technical trail styles. Large bermed corners are typically still present with the addition of natural features such as roots, rocks, and other

features.

FREERIDE TRAIL These trails are machine-built and offer a wider trail tread, though offer a range of jumps and similar trail features. Jumping experience is required.

TRAIL FORMATS

GRAVITY

Mostly or entirely descending trail with little to no pedalling required.

ENDURO

Predominately descending trail with some climbing and/or contouring sections.

LINK

Predominately contouring link trail with some short climbs and decents.

Mostly or entirely climbing trail.

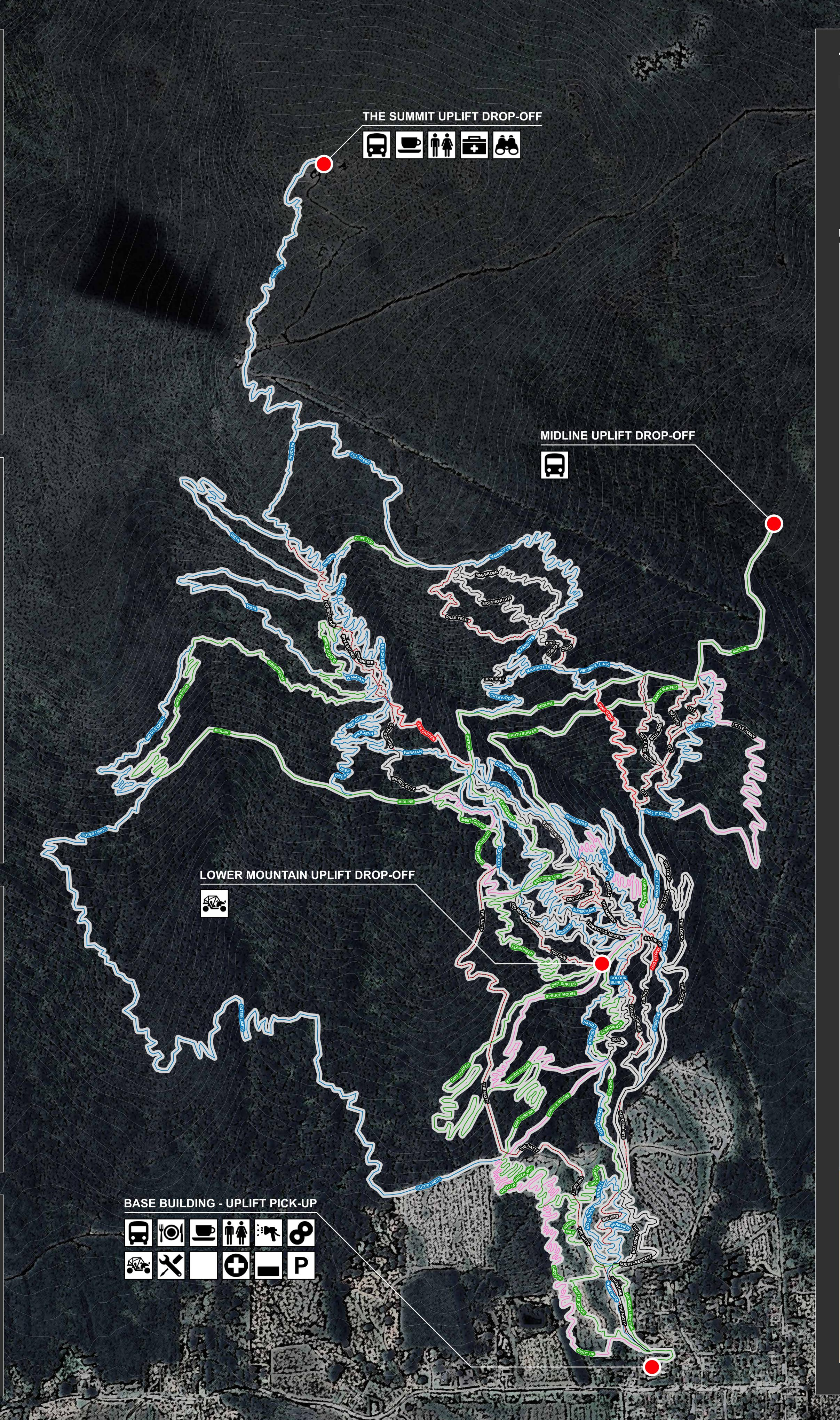
Shared use trail (climb only for bikes)

WET WEATHER

Due to the unique soil types and terrain at Maydena, some of the trails are better suited to wet weather riding. The suitability of trails to be ridden in wet conditions is denoted in the two symbols shown below:



WET SUITABLE NOT SUITABLE



TRAIL INFORMATION

Giddy Up Midline Cliff Top Rainbow Unicorn

⋈ २,,,,,,

\(\frac{\langle}{\langle}_{\ell_1\ell_1\ell_1}\)

Wattle Grove Dirt Surfer **Earth Surfer** Evergreen **Upper Turn Earner**

Green Mile Green Room Easiside Link Scandinavia

Nordic

Spirit Quest

Spuce Moose

Turn Earner

Keep it Natural

Westside Link

Middle Earth

Beach Babe

Eastside

Waratah

Even Flow

Dial it Down

Marriotts

Parkview Skyline **Outer Limits** Little Janky

Funky Cold Maydena **King Brown** King Cobra отт

Swamp Track Wedgetail **Moss Def** Handi Scandi

Beef Chief

Moss Boss

Upper Cut

Old Mate Cobber

Pamela

Billy Bob

Blow In

Tinder

Wicked Styx

The Director

Sideshow Bob

The Nunnery

Natures Nectar

Thrash Horse

Top Gun

Yeah Gnar

Maxed Out

Zen Garden

Homeward

Top Quoll

Flight School

Super Funk

The Natty (Race Only)

Sticks and Stones

Zen Master **Express Lane Gnar Yeah**


Colour Blind South Crescent 2020

Supercross **Showtime** The Local **Big Hips** Maydena Hits Dirt Church

LOWER MOUNTAIN SHUTTLE











BLACK DIAMOND









P













○ •••••